

WE HAVE YOUR BUILDING "COVERED" FOR A LIFETIME!









"We strive to build quality buildings worthy of a 5-star rating 5StarBuildingsOnline.com • info@5starbuildings.net

ENGINEERED ROOF TRUSSES

Sia 2 0 **R**BUILDINGS, LLC



Limited Lifetime Textured Metal



No core voids No delam ination Paintable surface ructural integrity Solid edge Skid resistant surface Low moisture absorption

- Advanced, moisture-resistant resin technology minimizes linear expansion, thickness swell, and warping
- Exceptional strength and stiffness for a flatter, more stable flooring
- Durable, thermally fused overlay engineered against delamination when subjected to moisture or mechanical pressure
- Textured, skid resistant surface
- Free from harmful formaldehyde or other emissions
- Unique T&G profile that virtually removes the gap normally associated with traditional T&G panels
- 25 Year Industrial Limited Warranty*

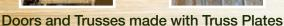
PerforMax Flooring with 25 Year Warranty

Urethane with 10/25 Year Limited Warranty - No Charge Trim a second color - No Charge



Notched 4x6 Runners







Plated Loft Joists



Overhead Garage Doors











Workbench

Shutters

Numerous Options Available

Order your Quality





Loft Ladder

cture is a great investment

Other Brands



25 Year Shingles



Urethane - up to \$275 Extra Second trim color up to \$70 Extra



4x4 Runners, 2x4s just nailed on top



Joints made with Plywood and Staples



Treated Floor - No Warranty

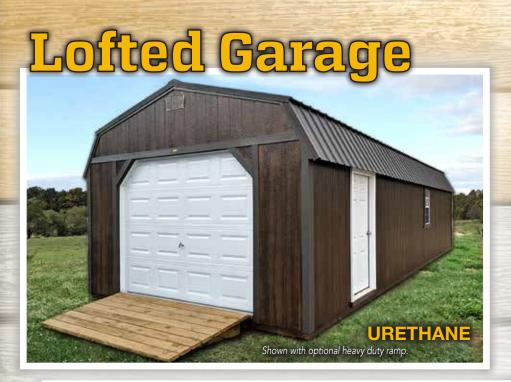


Economy Rollup Door



Nailed Joints Limited options available

Built 5-Star Building Today!



The Lofted Garage provides storage ideal for autos, mowers and ATV's plus the overhead loft gives you added storage space.

The Lofted Garage comes with a heavy duty floor, 9x7 garage door, a large loft area, fiberglass entry door and one 2x3 window. Wall height is 78".



Numerous Options Available!



Shelving, a workbench and two of the three outlets from the basic electric package can be seen here. The loft is standard but Lofted Garages can be ordered without lofts. 14' wide Lofted Garages can be ordered with 9' or 10' wide overhead garage doors. The Garage makes a nice shelter for your vehicle or boat. You can even turn it into an organized workshop!

The Garage comes with a heavy duty floor, 9x7 garage door, fiberglass entry door and one 2x3 window. It's 93" wall height gives you lots of headroom. Choose one of the options like a workbench or shelving to add versatility.

This Garage is highly customizable! 14' wide Garages can be ordered with 9' or 10' wide overhead garage doors.





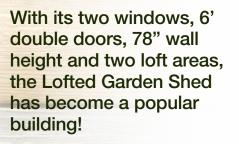
Shown with an entry door and windows on the back wall and a set of double wooden doors on the side.

Due to DOT regulations all 12' wide buildings are measured from the eves



Lofted Garden Shed





The side entrance allows you to better utilize the whole floor area without wasting space and also gives you better access to the loft areas.

Keep your important tools, equipment or documents safe. Add a workbench or shelving to fit your needs.

Buildings less than 16 feet long come with only one window.





The Lofted Pavilion carries the same great features as the Pavilion but with two 4' lofts for added storage space. 78" wall height.

Photos may vary slightly from actual buildings.

Garden Shed

The Garden Shed has an attractive appeal with its double doors and two 2x3 windows on the side.

You can choose between painted, urethane or vinyl siding. It comes standard with 87" walls.

The roominess will provide lots of space for your lawn and garden tools. Add shelves or workbench for more uses.

Buildings less than 16 feet long come with only one window.







The Pavilion is a great addition to any backyard. With various sizes and an 87" wall height, you will have plenty of space for all your outdoor activities.

Due to DOT regulations all 12' wide buildings are measured from the eves

Lofted Barn



The spacious Lofted Barn provides you with a versatile storage solution with 78" walls

With almost double storage space, you can store your large lawn and garden equipment below, while the two loft areas provide you with a place to store all your lighter things.

The Lofted Barn is also fully customizable, providing you with a choice of upgrades such as workbench and shelves. windows or a ramp.

8' wide buildings come with single door.

The Barn is an economical choice for your lawn and garden tools.

With its low 47" sidewalls and gambrel roof design, the Barn is perfect for areas where you want your storage building to blend in with the surroundings.

8' wide buildings come with single door.





D

Utility

Enhance your back yard with the Utility Shed.

Create a back yard workshop, store your lawn equipment or keep your tools dry with this simple design.

You can even add extra high walls or add a workbench or shelves.

Comes standard with 87" walls.

8' wide buildings come with single door.

Photos may vary slightly from actual buildings.

Due to DOT regulations all 12' wide buildings are measured from the eves





Economy

The Economy Shed is an economical solution for your backyard storage needs.

Comes standard with 87" walls.

Only available with painted walls.

Economy Sheds have limited options available.



eluxe Lofted Cabin





Our Lofted Cabins make a great weekend cabin, office or backyard storage. Great for ranchers or hunters!

The Deluxe Lofted Cabin comes with a 4' or 6' porch, a 9 lite fiberglass entry door, four 2x3 windows and one 3x3 window, 78" walls, two large loft areas and three sections of wooden railing.

The Lofted Cabin comes with a 4' or 6' porch, a 9 lite fiberglass entry door, three 2x3 windows, 78" walls and two large loft areas.



Lofted side porch buildings come with 4x8 or 4x12 porch, 78" walls, workbench, 9 lite fiberglass door, two loft areas, and three 2x3 windows.



Small cabins make great playhouses for children!

Our Cabins are an economical solution for use as a guest house or hunting cabin. Its 87" wall height creates a roomy interior.

The Cabin comes with a 4' or 6' porch, 9 lite fiberglass door, and three 2x3 windows.






The Side Porch comes with 4x8 or 4x12 porch, 9 lite fiberglass entrance door, three windows, 87" walls and workbench.

Photos may vary slightly from actual buildings.

Due to DOT regulations all 12' wide buildings are measured from the eves





CUSTOM COLORS

5 Star Buildings offers 27 metal colors to choose from and more than 1500 paint colors from Sherwin Williams. More vinyl and shingle colors available by special order.

> ACTUAL COLORS MAY VARY SLIGHTLY FROM SAMPLES.



Accessories

Cedar

Onyx

Shutters
Loft Ladder
3 Tier Shelf 16" deep
Workbench 24" deep
Basic Electric Package
Custom Paint Colors
Wood Railings
Vinyl Railings
Shingles (upcharge)







Please prepare a suitable level site to place your building on.



Window Options

2'x3' Window 3'x3' Window 2'x3' Insulated Window 3'x3' Insulated Window 14" Octagon Window 10x30 Transom Window

Rent-to-Own Options

NO CREDIT CHECK Simply pay a small deposit. First month rent due upon delivery. MONTH TO MONTH AGREEMENT Return building without affecting your credit. ACQUIRE OWNERSHIP After contract obligations are met the building is yours to keep.

NO PENALTIES Pay off early at any time without penalty. There is also a discount off the rental balance for those who pay off early. **RENT TO OWN** was established as an alternative to mini-warehousing. Our no strings plan allows you to have your own storage facility for your backyard or business, when and where you need it. The low monthly rental rates are comparable to mini-warehousing rates per square foot. You are not required to fill out a credit application, nor are you required to keep your building.

Thank you for considering our portable buildings! • We are not responsible for permits or code restraints.

YOUR LOCAL DEALER:

